Jun 2013

DOUBLE GLAZED PRODUCT

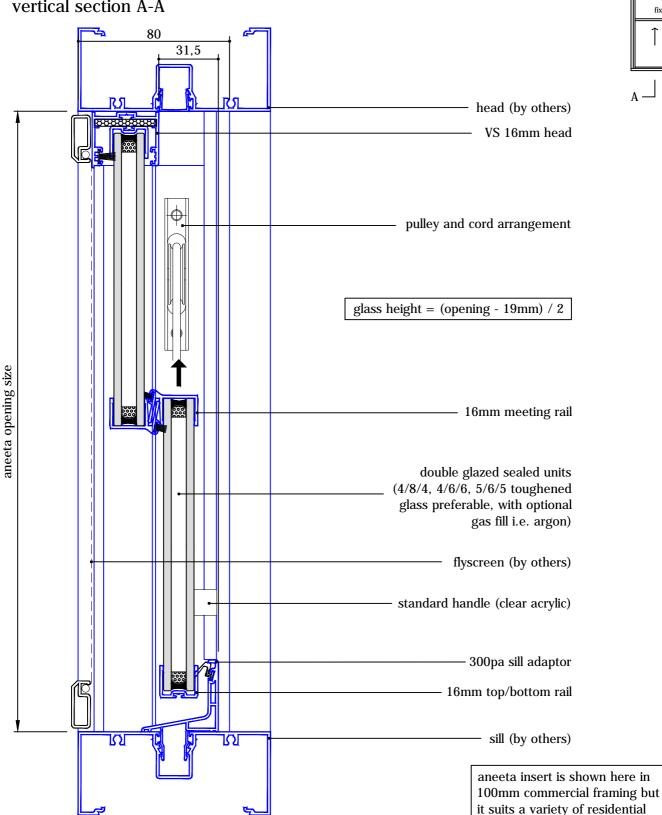


fixed

2 pane servery 16mm double hung in alum frames

(top pane fixed - medium box, double glazed - Interlocking model)

with aluminium covers vertical section A-A



inside

outside

and commercial frame types

DOUBLE GLAZED PRODUCT

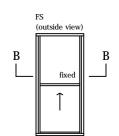


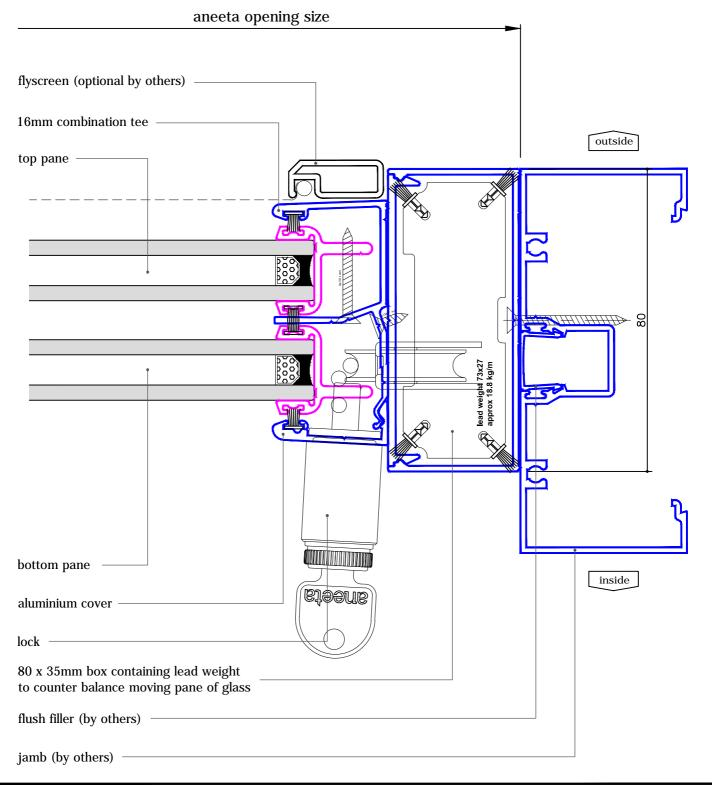
2 pane servery 16mm double hung in alum frames

(top pane fixed - medium box, double glazed - Interlocking model)

with aluminium covers horizontal section B-B

glass width = opening - 110mm





Jun 2013

DOUBLE GLAZED PRODUCT

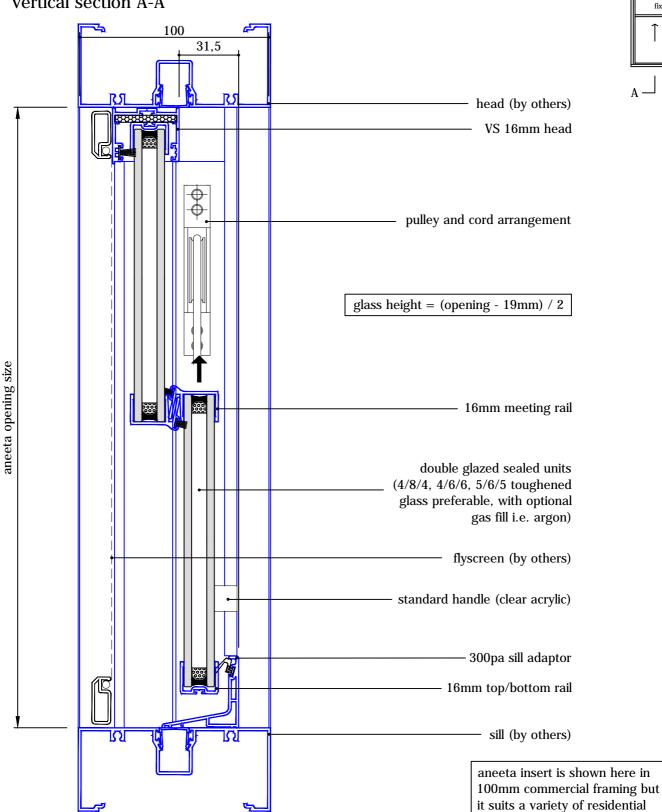


fixed

2 pane servery 16mm double hung in alum frames

(top pane fixed - large box, double glazed - Interlocking model)

with aluminium covers vertical section A-A



inside

outside

and commercial frame types

Jun 2013

DOUBLE GLAZED PRODUCT

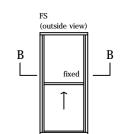


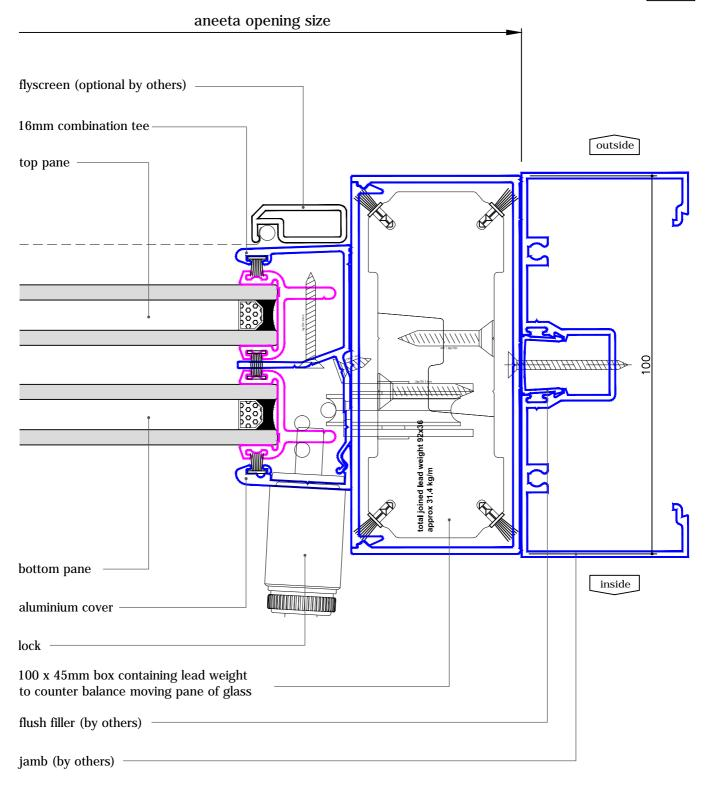
2 pane servery 16mm double hung in alum frames

(top pane fixed - large box, double glazed - Interlocking model)

with aluminium covers horizontal section B-B

glass width = opening - 130mm





revision: 2
date: Jun 2013

DOUBLE GLAZED PRODUCT

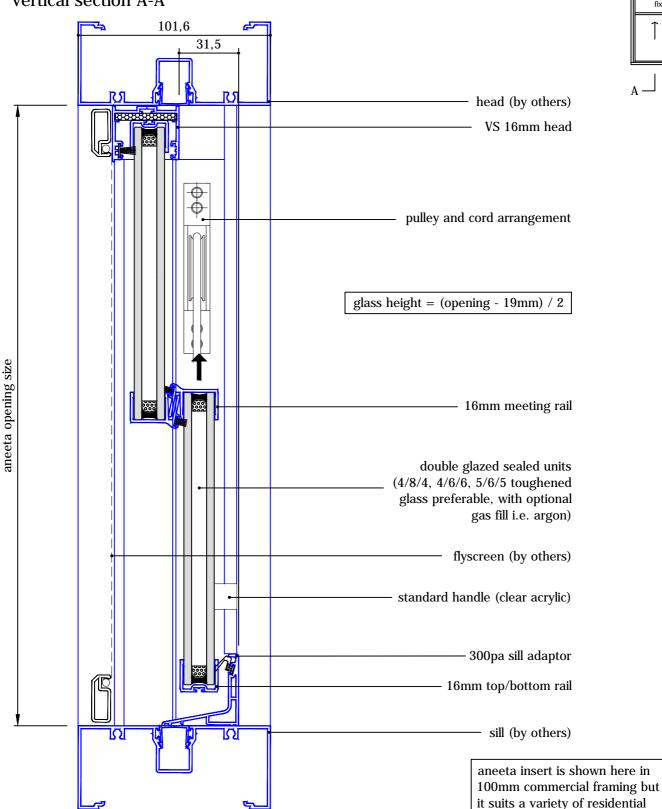


fixed

2 pane servery 16mm double hung in alum frames

(top pane fixed - extra large box, double glazed - Interlocking model)

with aluminium covers vertical section A-A



inside

outside

and commercial frame types

Jun 2013

DOUBLE GLAZED PRODUCT



2 pane servery 16mm double hung in alum frames

(top pane fixed - extra large box, double glazed - Interlocking model)

with aluminium covers horizontal section B-B

glass width = opening - 192mm

